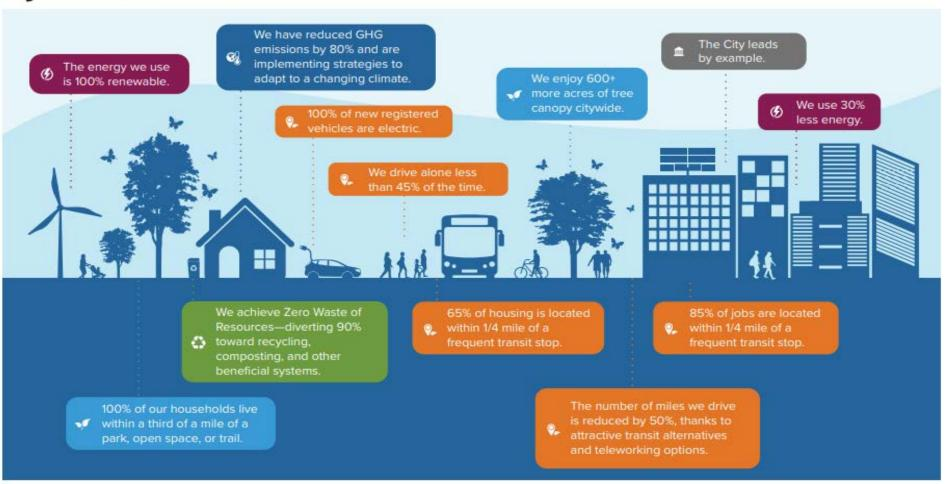




#### Sustainable Bellevue Plan Goals

By 2050...





### Plan At A Glance

- ➤ 5 Focus Areas
- >78 Actions over 5 years
- ➤ Short and Long-Term Targets:
  - 2030 and 2050 for Community
  - 2030 and 2040 City Ops
- Implementation table with lead department, and implementation timeframe
- Monitoring and Evaluation approach
- Long-term actions to consider











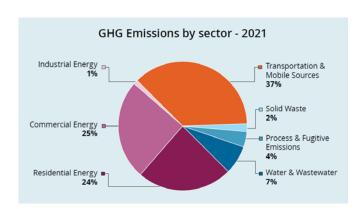
Energy	Goal: Ensure long- impacts of consum		
KPI	Progress	Targets	
Renewable energy source (% renewable energy)	45% 2019	80% by 2030 100% by 2045	
Energy consumption (% reduction in energy use)	5% ↑ since 2011	15% by 2030 30% by 2050	

СОМІ	MUNITY ACTIONS						
			***	equity	= cost	d= impact	= cost saving
,	Action	Action Type	Impact	Investment	Co- Benefits	Lead	Timeframe
Strates C.1.1	y C.1. Mitigate emissions and plan for the long Climate vulnerability assessment. Perform a climate vulnerability assessment to understand long-term risks and vulnerabilities associated with climate	Analysis / Planning	climate chang	e.	***	СБ	2021-2022
C.1.2	change and identify next steps in terms of enhancing resiliency.  King County Cities Climate Collaboration	Policy / Staff	**	•	844	CD	Ongoing
	(K4C). Continue participating in the King County Cities Climate Colleboration to support the achievement of the countywide K4C goals.						
C.1.3	State advocacy. Advocate for state-level policies and funding that support the	Policy	内内		844	СМО	Ongoing

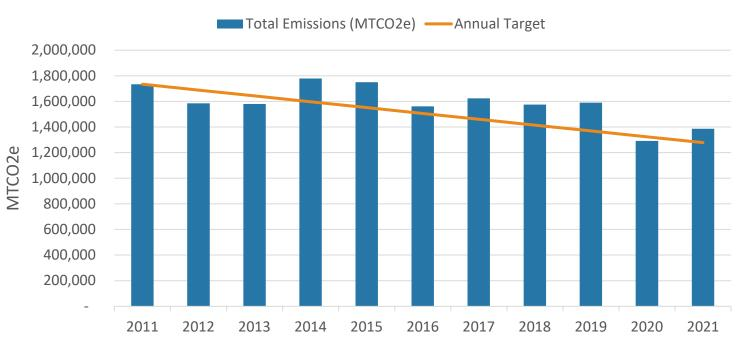


## **Community GHG Emissions**

- GHG emissions decreased 20% between 2011-2021, despite adding 28,000 new residents and 24,000 new jobs.
- Community GHG emissions are trending in the right direction, but slightly over the target.

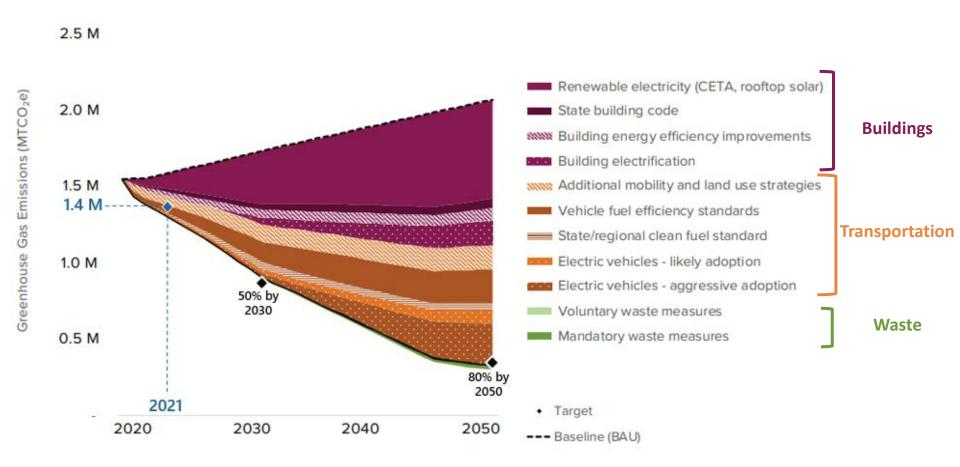


#### **Community-wide GHG Emissions**





# GHG Emissions Progress - Community



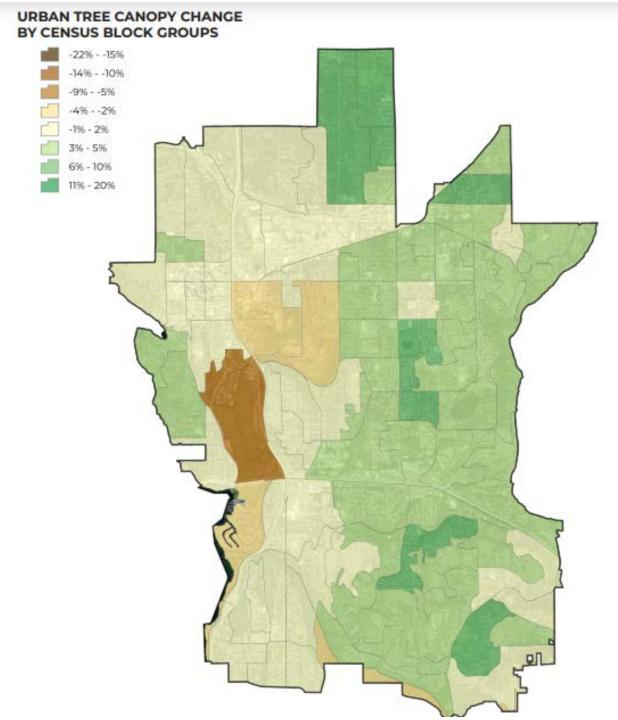


## **Community Progress Summary**

	2030 Short-Term Targets	2011 - 2021	Pro	gress	s Update
8	50% reduction in community GHG Emissions.		20%	<b>\</b>	Trending toward target
	60% of residents commuting alone	2016-2020 average	58%	1	Trending toward target
	65% of workers commuting alone	2016-2020 average	71%	4	Trending toward target
<b>Q</b> _	25% registered electric vehicles		3%	Ξ	No change
Vo	20% reduction in per capita passenger car VMT		30%	4	Exceeded target
	75% of jobs within ¼ mile of a frequent transit stop	2019	73%	Ξ	No change
	50% of housing within ¼ miles of a frequent transit stop	2019	43%	≡	No change
	80% renewable energy sources		51%	1	Trending toward target
(3)	15% reduction in energy use		8%	1	Trending toward target
4	50% recycling rate (zero-waste)		42%	Ξ	No change
	38% citywide tree canopy cover	2019	39%	1	Trending toward target
<b>1</b>	80% of residents living within 1/3 mile of a park, open space, and/or trail	2020	73%	Ē	No change
	TBD Stream Health (metric TBD)	2023	TBD		Watershed Management Plan is 60% complete.

# Tree Canopy Change

Neighborhoods with dense tree canopy grew significantly (e.g. Bridle Trails and Cougar Mountain), but tree canopy declined in nearly half of the city.





## Plan Implementation Progress

Sustainable Bellevue: 2021 - 2025 Environmental Stewardship Plan

**Summary of Implementation Progress** 

July 2022

# of Status Actions			Description			
	Started	32	Work has started / implementation is partially complete	41%		
$\bigcirc$	Ongoing	26	Work has been incorporated into ongoing operations	33%		
$\bigcirc$	Complete	4	Work has been completed	5%		
$\otimes$	Not started	16	Work has not yet begun	21%		
II	Barrier	0	Need to re-strategize approach. There is a barrier to implementing the action.	0%		
	Total	78		100%		

