

This chapter provides information about the City of Bellevue, its form of government, management structure, location, population, business climate, and community service partnerships. This information will aid the reader in understanding Bellevue's service programs. Budgetary values have more complete meaning when placed in this context.

A. Form of Government and Organization

The City of Bellevue is a non-charter optional code city. It was incorporated on April 1, 1953. From its incorporation, Bellevue has maintained a Council-City Manager form of government. The City Manager is appointed by the Council as the chief executive officer of the City and is responsible to the Council for the proper administration of all City affairs. Councilmembers are elected at-large by Bellevue voters, and each serves a four-year term. Councilmembers are part-time officials who exercise the legislative power of the city and determine city policy. Bellevue has a seven-member Council, one of whom is elected by his or her fellow members to serve as Mayor for two years. The Mayor serves as chairperson of the Council, makes appointments to Council committees, and presides over weekly Council meetings. The Mayor has an equal vote with other Councilmembers.

The offices of City Clerk, City Treasurer, and Chief of Police are subordinate positions required by state statute. They are established by the Council and appointed by the City Manager. The City Clerk is responsible for keeping public records, and the City Treasurer is responsible for the receipt, disbursement, and custody of public monies. Though the City Clerk position, by statute, can include the duties of Treasurer, the City of Bellevue has established both positions, with the City Treasurer being defined as the Finance and Asset Management Director. All officers and/or department directors of the City are appointed by the City Manager.

The following pages contain several different organization and responsibility charts. These charts illustrate the City's management organization from different perspectives.

<u>Figure 1-1</u> presents an organizational chart that shows the reporting relationships that currently exist.

<u>Figure 1-2</u> presents a functional organization chart showing the principal activities for which each organization is responsible. These functional responsibilities are shown in detail in the department organization charts presented in the departmental chapters of the budget.

<u>Figure 1-3</u> lists the current Councilmembers and department directors.



Figure 1-4 presents and describes the array of advisory boards and commissions.

<u>Figure 1-5</u> presents and describes the community organizations that the City works with.

<u>Figure 1-6</u> shows the age distribution of Bellevue's population from 1990 through 2020.

Figure 1-7 shows the race/ethnic distribution of Bellevue's population in 2020.

<u>Figure 1-8</u> shows key demographic characteristics showing the 1990, 2000 and 2010 Census data with the American Community Survey (ACS) data from 2015 and the current ACS period.

Figure 1-9 summarizes other trends for 2016 through 2022.



Figure 1-1 City of Bellevue Hierarchical Organizational Chart

City of Bellevue Administrative Structure 2023-2024

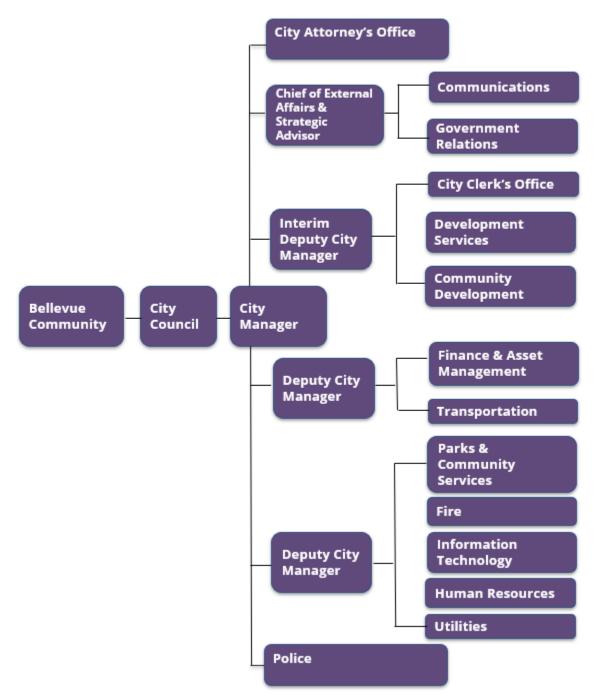




Figure 1-2 Principal Activities

Figure 1-2 Principal Activities	
City Attorney	Finance and Asset Management
Legal support for City Council, all	General supervision over the City's financial affairs
departments, and boards and commissions	Real Property and Survey
Prosecution	Service First Public Service Desk
Litigation	Facilities and tenant services
Risk Management	Mechanical and electronic equipment repair
City Clerk	City Manager
City Council support	City administration
City records and documents	Intergovernmental relations
Hearing Examiner staffing	Media relations and publications
	Diversity
Human Resources	Fire
Personnel services, recruitment, selection	Fire suppression and rescue services
Matters of personnel policy	Fire prevention and education
Compensation and classification	Emergency medical services
Workforce diversity	Disaster preparedness
Staff training	Hazardous materials emergency management
Transportation	Development Services
Street maintenance	Development review and permitting
• Transportation planning, design, construction	Clearing and grading permitting and inspection
management, and operation	Code enforcement
Transportation Commission staffing	
Parks & Community Services	Community Development
Parks & Community Services Administration of city parks and recreation 	Community Development Rezones
Administration of city parks and recreation	• Rezones
 Administration of city parks and recreation programs 	RezonesAffordable housing
 Administration of city parks and recreation programs Youth Link 	RezonesAffordable housingComprehensive planning
 Administration of city parks and recreation programs Youth Link Human services 	 Rezones Affordable housing Comprehensive planning Community outreach
 Administration of city parks and recreation programs Youth Link Human services Human Services Commission staffing 	 Rezones Affordable housing Comprehensive planning Community outreach Planning Commission staffing
 Administration of city parks and recreation programs Youth Link Human services Human Services Commission staffing Probation 	 Rezones Affordable housing Comprehensive planning Community outreach Planning Commission staffing Economic and demographic statistical analysis
 Administration of city parks and recreation programs Youth Link Human services Human Services Commission staffing Probation Park planning and development 	 Rezones Affordable housing Comprehensive planning Community outreach Planning Commission staffing Economic and demographic statistical analysis Community development functions of CIP
 Administration of city parks and recreation programs Youth Link Human services Human Services Commission staffing Probation 	 Rezones Affordable housing Comprehensive planning Community outreach Planning Commission staffing Economic and demographic statistical analysis Community development functions of CIP Arts program and Arts Commission staffing
 Administration of city parks and recreation programs Youth Link Human services Human Services Commission staffing Probation Park planning and development 	 Rezones Affordable housing Comprehensive planning Community outreach Planning Commission staffing Economic and demographic statistical analysis Community development functions of CIP Arts program and Arts Commission staffing Business development and retention
 Administration of city parks and recreation programs Youth Link Human services Human Services Commission staffing Probation Park planning and development 	 Rezones Affordable housing Comprehensive planning Community outreach Planning Commission staffing Economic and demographic statistical analysis Community development functions of CIP Arts program and Arts Commission staffing Business development and retention Redevelopment of small neighborhood centers
 Administration of city parks and recreation programs Youth Link Human services Human Services Commission staffing Probation Park planning and development Park Board staffing 	 Rezones Affordable housing Comprehensive planning Community outreach Planning Commission staffing Economic and demographic statistical analysis Community development functions of CIP Arts program and Arts Commission staffing Business development and retention Redevelopment of small neighborhood centers Promote tourism and international trade
 Administration of city parks and recreation programs Youth Link Human services Human Services Commission staffing Probation Park planning and development Park Board staffing 	 Rezones Affordable housing Comprehensive planning Community outreach Planning Commission staffing Economic and demographic statistical analysis Community development functions of CIP Arts program and Arts Commission staffing Business development and retention Redevelopment of small neighborhood centers Promote tourism and international trade
 Administration of city parks and recreation programs Youth Link Human services Human Services Commission staffing Probation Park planning and development Park Board staffing Information Technology Management of City's computer and 	 Rezones Affordable housing Comprehensive planning Community outreach Planning Commission staffing Economic and demographic statistical analysis Community development functions of CIP Arts program and Arts Commission staffing Business development and retention Redevelopment of small neighborhood centers Promote tourism and international trade
 Administration of city parks and recreation programs Youth Link Human services Human Services Commission staffing Probation Park planning and development Park Board staffing Information Technology Management of City's computer and telecommunications systems 	 Rezones Affordable housing Comprehensive planning Community outreach Planning Commission staffing Economic and demographic statistical analysis Community development functions of CIP Arts program and Arts Commission staffing Business development and retention Redevelopment of small neighborhood centers Promote tourism and international trade Utilities Water, sewer, storm and surface water, and solid waste utilities
 Administration of city parks and recreation programs Youth Link Human services Human Services Commission staffing Probation Park planning and development Park Board staffing Information Technology Management of City's computer and telecommunications systems Telephone systems management 	 Rezones Affordable housing Comprehensive planning Community outreach Planning Commission staffing Economic and demographic statistical analysis Community development functions of CIP Arts program and Arts Commission staffing Business development and retention Redevelopment of small neighborhood centers Promote tourism and international trade Utilities Water, sewer, storm and surface water, and solid waste utilities Private utility franchising
 Administration of city parks and recreation programs Youth Link Human services Human Services Commission staffing Probation Park planning and development Park Board staffing Information Technology Management of City's computer and telecommunications systems Telephone systems management Computer applications programming 	 Rezones Affordable housing Comprehensive planning Community outreach Planning Commission staffing Economic and demographic statistical analysis Community development functions of CIP Arts program and Arts Commission staffing Business development and retention Redevelopment of small neighborhood centers Promote tourism and international trade Utilities Water, sewer, storm and surface water, and solid waste utilities Private utility franchising Utility billing
 Administration of city parks and recreation programs Youth Link Human services Human Services Commission staffing Probation Park planning and development Park Board staffing Information Technology Management of City's computer and telecommunications systems Telephone systems management Computer applications programming Geographic information systems (GIS) 	 Rezones Affordable housing Comprehensive planning Community outreach Planning Commission staffing Economic and demographic statistical analysis Community development functions of CIP Arts program and Arts Commission staffing Business development and retention Redevelopment of small neighborhood centers Promote tourism and international trade Utilities Water, sewer, storm and surface water, and solid waste utilities Private utility franchising
 Administration of city parks and recreation programs Youth Link Human services Human Services Commission staffing Probation Park planning and development Park Board staffing Information Technology Management of City's computer and telecommunications systems Telephone systems management Computer applications programming Geographic information systems (GIS) 	 Rezones Affordable housing Comprehensive planning Community outreach Planning Commission staffing Economic and demographic statistical analysis Community development functions of CIP Arts program and Arts Commission staffing Business development and retention Redevelopment of small neighborhood centers Promote tourism and international trade Utilities Water, sewer, storm and surface water, and solid waste utilities Private utility franchising Utility billing
 Administration of city parks and recreation programs Youth Link Human services Human Services Commission staffing Probation Park planning and development Park Board staffing Information Technology Management of City's computer and telecommunications systems Telephone systems management Computer applications programming Geographic information systems (GIS) Police Policing functions 	 Rezones Affordable housing Comprehensive planning Community outreach Planning Commission staffing Economic and demographic statistical analysis Community development functions of CIP Arts program and Arts Commission staffing Business development and retention Redevelopment of small neighborhood centers Promote tourism and international trade Utilities Water, sewer, storm and surface water, and solid waste utilities Private utility franchising Utility billing
 Administration of city parks and recreation programs Youth Link Human services Human Services Commission staffing Probation Park planning and development Park Board staffing Information Technology Management of City's computer and telecommunications systems Telephone systems management Computer applications programming Geographic information systems (GIS) Police Policing functions Police-related community programs 	 Rezones Affordable housing Comprehensive planning Community outreach Planning Commission staffing Economic and demographic statistical analysis Community development functions of CIP Arts program and Arts Commission staffing Business development and retention Redevelopment of small neighborhood centers Promote tourism and international trade Utilities Water, sewer, storm and surface water, and solid waste utilities Private utility franchising Utility billing
 Administration of city parks and recreation programs Youth Link Human services Human Services Commission staffing Probation Park planning and development Park Board staffing Information Technology Management of City's computer and telecommunications systems Telephone systems management Computer applications programming Geographic information systems (GIS) Police Policing functions 	 Rezones Affordable housing Comprehensive planning Community outreach Planning Commission staffing Economic and demographic statistical analysis Community development functions of CIP Arts program and Arts Commission staffing Business development and retention Redevelopment of small neighborhood centers Promote tourism and international trade Utilities Water, sewer, storm and surface water, and solid waste utilities Private utility franchising Utility billing



Figure 1-3 Current Councilmembers and Directors

Elected City Council

Mayor	Lynne Robinson
Deputy Mayor	r Jared Nieuwenhuis

Council	Jeremy Barksdale
	Conrad Lee
	Jennifer Robertson
	John Stokes
	Janice Zahn

Appointed Administrative Staff

Deputy City ManagerDiane Carlson Deputy City ManagerNathan McCommon Interim Deputy City ManagerMike Brennan Chief of External Affairs & Strategic AdvisorGenesee Adkins City AttorneyKathy Gerla City ClerkCharmaine Arredondo Development Services Interim Co-DirectorsLiz Stead & Gregg Shrader Finance & Asset Management DirectorToni Call Fire ChiefJay Hagen Human Resources DirectorJoy St. Germain Chief Information OfficerSabra Schneider Parks & Community Services DirectorMichael Shiosaki Community Development DirectorMichael Shiosaki Community Development DirectorMike Kattermann Police ChiefNav Otal	City Manager	Brad Miyake
Interim Deputy City Manager	Deputy City Manager	Diane Carlson
Chief of External Affairs & Strategic Advisor	Deputy City Manager	Nathan McCommon
City AttorneyKathy Gerla City ClerkCharmaine Arredondo Development Services Interim Co-DirectorsLiz Stead & Gregg Shrader Finance & Asset Management DirectorToni Call Fire ChiefJay Hagen Human Resources DirectorJoy St. Germain Chief Information OfficerJoy St. Germain Chief Information OfficerSabra Schneider Parks & Community Services DirectorMichael Shiosaki Community Development DirectorMike Kattermann Police ChiefWendell Shirley Transportation DirectorAndrew Singelakis	Interim Deputy City Manager	Mike Brennan
City ClerkCharmaine Arredondo Development Services Interim Co-DirectorsLiz Stead & Gregg Shrader Finance & Asset Management DirectorToni Call Fire ChiefJay Hagen Human Resources DirectorJoy St. Germain Chief Information OfficerSabra Schneider Parks & Community Services DirectorMichael Shiosaki Community Development DirectorMike Kattermann Police ChiefWendell Shirley Transportation DirectorAndrew Singelakis	Chief of External Affairs & Strategic Advisor	Genesee Adkins
Development Services Interim Co-DirectorsLiz Stead & Gregg Shrader Finance & Asset Management DirectorToni Call Fire ChiefJay Hagen Human Resources DirectorJoy St. Germain Chief Information OfficerSabra Schneider Parks & Community Services DirectorMichael Shiosaki Community Development DirectorMike Kattermann Police ChiefWendell Shirley Transportation DirectorAndrew Singelakis	City Attorney	Kathy Gerla
Development Services Interim Co-DirectorsLiz Stead & Gregg Shrader Finance & Asset Management DirectorToni Call Fire ChiefJay Hagen Human Resources DirectorJoy St. Germain Chief Information OfficerSabra Schneider Parks & Community Services DirectorMichael Shiosaki Community Development DirectorMike Kattermann Police ChiefWendell Shirley Transportation DirectorAndrew Singelakis	City Clerk	Charmaine Arredondo
Fire ChiefJay HagenHuman Resources DirectorJoy St. GermainChief Information OfficerSabra SchneiderParks & Community Services DirectorMichael ShiosakiCommunity Development DirectorMike KattermannPolice Chief.Wendell ShirleyTransportation DirectorAndrew Singelakis	Development Services Interim Co-Directors	Liz Stead & Gregg Shrader
Fire ChiefJay HagenHuman Resources DirectorJoy St. GermainChief Information OfficerSabra SchneiderParks & Community Services DirectorMichael ShiosakiCommunity Development DirectorMike KattermannPolice Chief.Wendell ShirleyTransportation DirectorAndrew Singelakis	Finance & Asset Management Director	Toni Call
Human Resources Director		
Parks & Community Services Director Michael Shiosaki Community Development Director Mike Kattermann Police Chief Wendell Shirley Transportation Director		
Community Development DirectorMike Kattermann Police ChiefWendell Shirley Transportation DirectorAndrew Singelakis	Chief Information Officer	Sabra Schneider
Police Chief Wendell Shirley Transportation DirectorAndrew Singelakis	Parks & Community Services Director	Michael Shiosaki
Transportation DirectorAndrew Singelakis	Community Development Director	Mike Kattermann
Transportation DirectorAndrew Singelakis	Police Chief	Wendell Shirley
-		
	-	_



Figure 1-4 Advisory Boards and Commissions

Board or Commission	Description	Members	Role in Budget Process
	Advisor	y	
Transportation Commission	The Commission shall act in a policy advisory capacity to the City Council. The Commission may hold public hearings and shall conduct studies, perform analyses, and prepare reports as required by the traffic standards code or requested by the City Council (BCC 3.63.070).	7	 Reviews City Manager's Transportation Department proposed CIP budget and provides feedback on the Preliminary Budget.
Parks & Community Services Board	The Board shall act in a policy advisory capacity to the City Council. With respect to city parks and community services facilities and programs, the Board may hold public hearings and shall conduct studies, perform analyses, and prepare reports requested by the City Council. The Board shall review, advise, and make recommendations to the Council on policies regarding parks and open space and community services issues (BCC 3.62.070).	7	 Advises the Council on the Parks' CIP. Reviews existing and potential new CIP projects. Communicates CIP priorities to Council via a Board- approved memo and oral communication to Council.
Environmental Services Commission	The Commission shall act in a policy advisory capacity to the City Council. The Commission may hold public hearings and shall conduct studies, perform analyses, and prepare reports requested by the City Council. The Commission shall review, advise, and make recommendations to the Council on city water, sewer, storm and surface water, and solid waste utility programs (BCC 3.55.070).	7	 Advises Council on Utilities Department budget through approval of Water, Sewer, and Storm Drainage rates.



Board or	Description	Members	Role in Budget Process
Commission			
Human Services Commission	The Commission shall act in a policy advisory capacity to the City Council. The Commission may hold public hearings and shall conduct studies, perform analyses, and prepare reports requested by the City Council. The Commission shall review, advise, and make recommendations to the Council on human services issues and policy (BCC 3.61.070).	7	 Reviews and recommends to Council funding for various Human Services agencies (including Parks, Community Development, Development Services, Police, and Fire). The Commission's role includes reviewing City and Community Development Block Grant (CDBG) funding.
Planning Commission	The Commission shall act in a policy advisory capacity to the City Council. The Commission may hold public hearings and shall conduct studies, perform analyses, and prepare reports requested by the City Council, and shall review, advise and make recommendations to the Council regarding the comprehensive plan, land use issues, and the City's vision (BCC 3.64.070).	7	N/A
Library Advisory Board	The Board shall make periodic reports and recommendations to the City Council and City Manager relative to the scope and quality of library services being provided by the King County Library District to the residents of the City and, to the extent, it is requested to do so by the City Manager, shall represent the City's interests before the King County Library Board with respect to such services. (BCC 3.67.040).	7	N/A
Arts Commission	The Commission shall act in a policy advisory capacity to the City Council. The Commission may hold public hearings and shall conduct studies, perform analyses, and prepare reports requested by the Council concerning matters of art (BCC 3.56.070).	7	N/A



Board or	Description	Members	Role in Budget Process
Commission			
	Non-Advis	ory	
Bellevue	To govern the affairs of the Bellevue	7	N/A
Convention	Convention Center Authority		
Center	(BCCA), which was established by		
	City Council action on December 4,		
	1989. All corporate powers of the		
	BCCA are exercised by or under the		
	direction of the Board of Directors.		
Civil Service	To provide for, formulate, and hold	5	N/A
	competitive tests to determine the relative qualifications of persons		
	who seek employment for the		
	position of Police Officer or		
	Firefighter with the City of Bellevue;		
	to provide promotion based on		
	merit, to give uniformed personnel		
	tenure; and to provide for a		
	commission to investigate, by a		
	public hearing, suspensions,		
	demotions, and dischargers.		
Diversity	To provide counsel to the City on	21	N/A
Advisory	how to better reach, serve,		
Network (BDAN)	communicate, and collaborate with		
	Bellevue's diverse community; to		
	collect community feedback to help		
	assess city services from a cultural		
	competency lens; to engage in cross-cultural dialogue focused on		
	diversity issues; and to provide		
	feedback and insight on issues		
	relevant to communities in		
	Bellevue.		
Firemen's	The Firemen's Pension Board	5	N/A
Pension Board	generally supervises and controls		
	the administration of the Firemen's		
	Pension fund, and ultimately has		
	responsible oversight for		
	administrative activities.		
LEOFF 1	To act upon, approve, or deny	5	N/A
Disability Board	firefighters' and law enforcement		
	officers' claims for disability		
	leave/retirement or medical		
	benefits.		



Board or Commission	Description	Members	Role in Budget Process
Youth Link Board	To advise the City Council on issues facing Bellevue's youth, to involve youth in current community issues, to utilize youth ideas to address community concerns, and to create	12-18	N/A
Network on Aging	new outlets for youth opportunities. The Bellevue Network On Aging is dedicated to healthy aging in the community by promoting awareness of needs and resources that support older adults through life's transitions. Conducting effective and systematic outreach, regional collaboration, and community involvement with a unified voice.	16	N/A
Special Event Committee	The Special Events Committee is appointed by the City Council to interpret and administer the Special Events Code, establish event conditions and fees, set event times, places and conditions designed to help ensure safe, quality events and approve issuance of event permits.	17	N/A



B. Location, Population, and Business Climate

A Growing City

Spanning an area of 4.7 square miles near Meydenbauer Bay, the City of Bellevue was incorporated in 1953, with a population of 5,950. Development continued in areas east of the City, including the building of the Lake Hills planned community, which brought hundreds of new families to the area. Construction of the Evergreen Point Floating bridge also facilitated further growth. The young city proceeded to annex neighboring

areas, growing to span over 28 square miles and reaching over 61,000 in population by 1970.

During the 1970s and 80s, annexation and population growth continued, but at a slower pace. Employment growth took off with the number of jobs quadrupling. For the first time, in 1990, the number of jobs in Bellevue, 89,910, surpassed the number of residents, 86,874.



A of picture of Downtown Bellevue and NE 8th Street

Over the last couple of decades, Bellevue has grown beyond its "suburban" status to become a thriving and diverse metropolitan city that is home to many of the world's leading high-tech firms and retail centers. Today Bellevue, the fifth largest city in Washington, has an estimated population of 152,600 and an equally large employment base of 155,031 jobs in 2020. By 2035, Bellevue is projected to reach over 160,400 residents and nearly 185,200 jobs.

Location

Strategically located at the intersection of Interstate 90, State Route 520, and Interstate 405, Bellevue is both the geographic center and the economic anchor of the Eastside. It is 11 miles from Seattle to the west, 29 miles from Everett to the north, and 37 miles from Tacoma to the south.



A panoramic view of Downtown Bellevue



Bellevue is also about three hours north of Portland, Oregon, and three hours south of Vancouver, Canada.

A "City in a Park"

With the Cascade Mountains to the east, the Olympic Mountains to the west, and Mount Rainier to the south, Bellevue is surrounded by natural beauty. When viewed from the air, Bellevue fulfills its image as a "City in a Park." Lying between Lakes Washington and Sammamish, interlaced with miles of urban forests, open streams, wetlands, freshwater lakes, and foothills rising to



A picture of the Meydenbauer Bay park

almost 1,500 feet, Bellevue is blessed with a rich natural environment. The City treasures and protects these natural places, maintaining more than 2,700 acres – nearly 13 percent of its land area – in city-owned open space, including natural areas and nearly 100 parks, greenbelts, and wetlands. Even in the heart of the downtown business district, Bellevue's Downtown Park provides a green respite, an informal gathering place, and a popular location for special events and celebrations. Abundant vegetation softens the impacts of commercial areas and blends them into the natural environment.

Bellevue provides residents and visitors with a wealth of year-round outdoor recreation opportunities, including sailing, fishing, hiking, canoeing, kayaking, bicycling, golf, and water skiing.



A picture of a Bellevue City Hall Plaza

Quality Neighborhoods

Visitors to Bellevue often remark that the City feels "safe and clean." Residents and businesses value well-maintained homes and properties. The City places a high priority on maintaining public infrastructure, opting to ensure that existing facilities are in good condition before building new ones. Bellevue is also a safe place, with relatively low crime rates for a community of its size.



In 2022, 61,400 households resided in Bellevue. Residents choose from a variety of housing types and living environments, ranging from quiet, older neighborhoods to new high-rise communities in Downtown, to modern homes. This diverse range of housing options provides choices for people in all phases of life.

A Vibrant Downtown

Downtown Bellevue is among the Northwest's most distinctive business districts, featuring a successful mix of office towers, stores, theatres, restaurants, and hotels, along with such institutions as the Bellevue Arts Museum, the Bellevue Regional Library, and the Meydenbauer Convention Center. Over 54,944 jobs are located Downtown and an increasing number of people (14,603 in 2021) live in Downtown, where new



A picture of Bellevue Downtown Park

apartments and condominiums are coalescing into true urban neighborhoods. A majority of the City's future growth is planned to occur in Downtown, Spring District, and BelRed as those neighborhoods continue to redevelop.

A Strong Economy

The fundamentals of the Bellevue economy are strong. As part of a large and complex metropolitan region of 4.0 million people, Bellevue is a hub for information technology, aerospace, business services,



A picture of panoramic view of Bellevue and Cascades

automobile dealerships, and

retail companies. Currently, Microsoft, T-Mobile, Amazon, Concur, Symetra, and Meta are some of its largest employers. The COVID-19 pandemic upended much about the workplace and paved a way to a hybrid working environment. The disruption and change resulting from the COVID-19 pandemic introduced new business models and brought added uncertainty about the future economic outlooks and behaviors.



The City also has three of the premier health care providers in the region, Overlake Hospital, Kaiser Permanente, and Children's Hospital, located just east of Downtown, in Bellevue's medical district.

Downtown Bellevue and Bel-Red are receiving public investment in the form of the 14mile light-rail extension connecting downtown Seattle, downtown Bellevue, and the Overlake area in Redmond, that is set to open in 2024. The BelRed corridor projects located in the heart of the City will provide 12 multimodal roadways with the vision to connect the prosperous businesses and mixed livable neighborhoods to the greater city and region, dignified by environmental and community improvements.

In typical years, Meydenbauer Convention Center attracts over a quarter of a million people to the City each year hosting over 250 events. While hotel industry was still recovering in 2021 due to impacts of pandemic, Meydenbauer Convention Center continued to be an attraction for Bellevue visitors hosting a number of events and conferences offering a full complement of amenities for conventions and conferences,



meetings. The Port of Seattle, the seventh-largest container port in North America, is less than 20 minutes from Downtown Bellevue. The City is less than half an hour from the Seattle-Tacoma International Airport and several commuter airfields,

A picture of Meydenbauer Convention Center

which provide links to other cities in the Pacific Northwest as well as international destinations.

Downtown's luxury shopping centers, the Bellevue Collection, and the Shops at the Bravern pull in tourists from all over the world. Bellevue's current daytime population is estimated at 243,100, and Bellevue ranks second in the state for retail sales and second in King County for property values (as measured by assessed valuation).

Bellevue Schools and Higher Education

Bellevue's strong economy is directly related to Bellevue being one of the most highly educated communities in the nation, with 69 percent of its adult residents having achieved a bachelor's degree or higher in 2020. The City's schools are also consistently rated among the best in the country, which attracts families to the City.



With a total enrollment of 18,808 students in 2021, the Bellevue School District includes 16 regular elementary schools, one Spanish Immersion elementary school, one Mandarin dual-language elementary school, five regular middle schools, four regular high schools, and two alternative middle/high schools. 41.2 percent of students speaking a first language other than English, with 104 languages are spoken in the Bellevue School District . Four of Bellevue School District's regular high schools were awarded gold medals by the U.S. News and World Report's 2020 ranking of Best High Schools. Four high schools ranked in the top 500 best STEM schools in America.

Bellevue is also home to Bellevue College, the fourth largest institution of higher learning in Washington. While the majority of Bellevue College students come from communities throughout the greater Puget Sound region, many students come from all over the world, including over 1,300 international students from more than 57 countries. Bellevue College had an enrollment of 20,466 students for the 2020-2021 academic year.

Climate

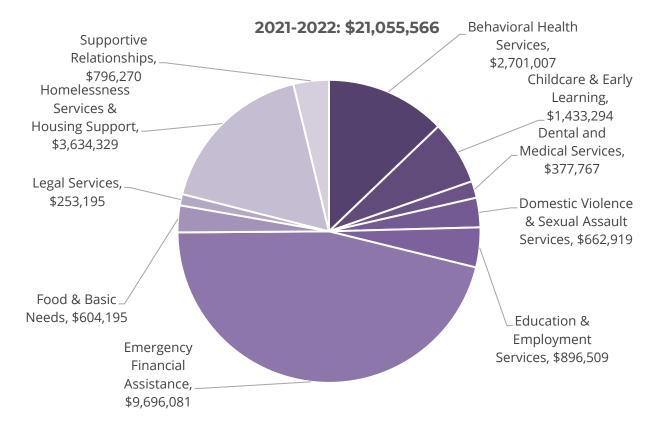
Mild winters and cool summers characterize Bellevue. High temperatures in July average about 77° F (25° C) compared to an 86° F (30° C) United States average, while low temperatures in January average 36° F (2° C) compared to a 23° F (-5° C) United States average. Average rainfall in the region is about 41 inches per year compared to 24 inches in San Francisco, 38 inches in Chicago, and 49 inches in Boston.

Community Partnerships

Bellevue partners with dozens of local and regional nonprofits to deliver essential services to individuals and families. In 2021 and 2022, the City of Bellevue provided \$21 million in grants to nonprofits to provide healthcare, meals, housing, and other social services to low-income and at-risk populations.



Figure 1-5 Community Partnership Spending, 2021-2022





Demographics

Bellevue's estimated population as of September 1, 2021 was 152,600, and it is projected to reach 160,400 by 2035. As the City has matured over the decades and its population has grown, Bellevue has become more diverse socially, culturally, and economically as demonstrated by the charts below.

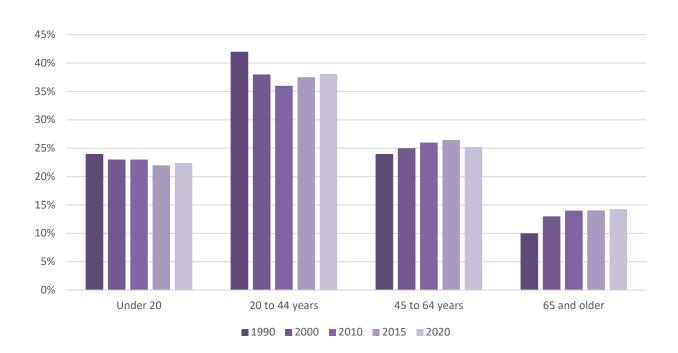
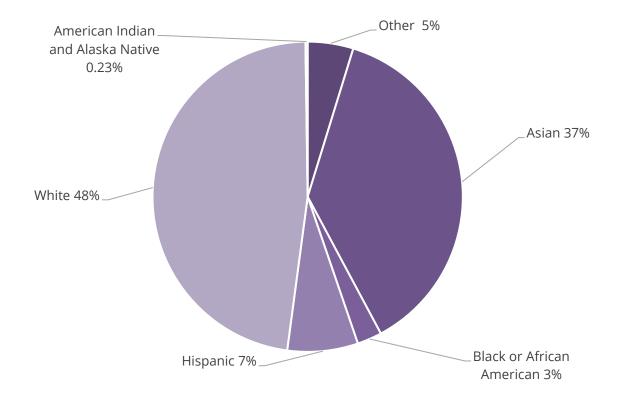


Figure 1-6 Age Distribution of Bellevue's Population, 1990 – 2020

Sources: U.S. Census Bureau, 1990 and 2000 Census and 2010, 2015 and 2020 American Community Survey; Historical Geographic Information System: Version 2.0. Minneapolis, MN: University of Minnesota 2011.



Figure 1-7 Race / Ethnic Distribution



Source: U.S. Census Bureau, 2020 American Community Survey

Figure 1-8 Summary of Key Demographic Trends

Demographic Characteristics	2000 Census	2010 Census	2015 ACS	2020 ACS
Median age	38.2	38.5	38.2	37.6
Percent of population age 65 or older	13%	14%	14%	14.3%
Percent of a minority race or ethnicity	28%	41%	41%	48%
Percent Asian	17%	28%	31%	37.4%
Percent population foreign born*	25%	33%	36%	39%
Percent of population (age 5+) that speak a language other than English at home*	27%	38%	40%	43.8%



Demographic Characteristics	2000 Census	2010 Census	2015 ACS	2020 ACS	
Percent of adults (age 25+) with a Bachelor's degree or higher*	54%	59%	63%	69%	
Percent of employed in management, business, science, and arts occupations*	53%	60%	60%	67.6%	
Household median income (in 2019 inflation adjusted dollars)*	\$89,179	\$91,993	\$105,402	\$129,497	
Percent of individuals with incomes below poverty*	6%	7%	7%	6.8%	
* Note: Not all American Community Survey estimates are directly comparable to decennial census figures.					

Source: US Census Bureau, 1990, 2000, 2010 Census and 2015 and 2020 American Community Survey.

Figure 1-9 Other Trends

	2016	2017	2018	2019	2020	2021	2022*
Unemployment rate	3.6%	3.2%	2.9%	2.5%	6.4%**	3.6%	1.9%
Assessed Value (billions)	\$44.4	\$49.4	\$56.5	\$64.9	\$68.1	\$71.3	77.2
Total Budget All City Funds (millions)***	\$869.3	\$970.3	\$944.1	\$1,064.4	\$1,126.7	\$1,051	\$1,240

Sources: Bureau of Labor Statistics, Local Area Unemployment Statistics, King County Assessor, City of Bellevue amended budget.

*September 2022 data

**Employment statistics significantly impacted by COVID-19

*** Includes reserves