## Transportation Management Programs

Bellevue Transportation Commission May 11, 2017

# **TMP Performance Targets**

Direction (per recommended changes 2, 3):

- Revise so as to make realistic and equitable
- Set as a target for rate of drive-alone commuting
- Extend to Office uses city wide.

Proposed approach:

Designate two zones:

- Downtown
- Outside Downtown

Look to relevant references for setting targets:

- Comp Plan Targets
- Existing performance at CTR worksites

#### TMP Performance Targets: Relevant references

Downtown zone

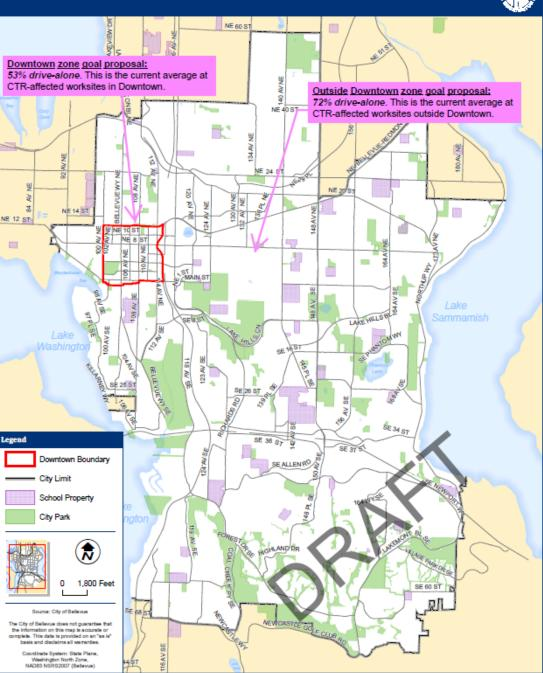
- Comp plan: 35% drive-alone
- CTR results: 53% drive-alone
- US Census: 71% drive-alone (2006-2010)

Outside DT zone

- Comp plan: 60% drive-alone (citywide)
- CTR results: 72% drive-alone
- US Census: 73% drive-alone (2011-2015 citywide)

**Bellevue Transportation Management Pr** 





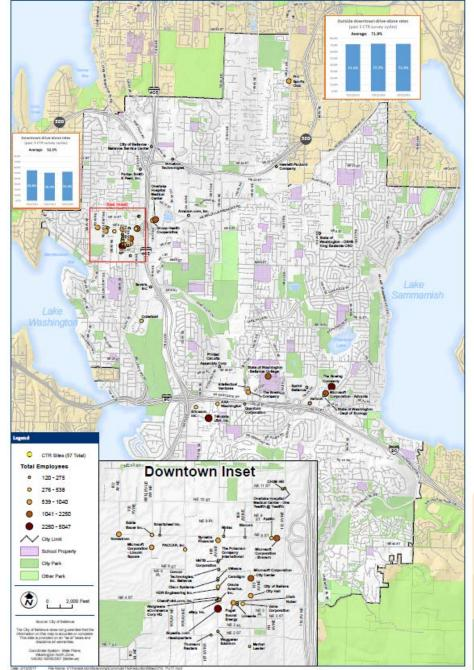
### TMP Performance Targets: CTR Results

- 33 sites in DT (18,221 workers)
- 24 sites outside DT (20,647 workers)

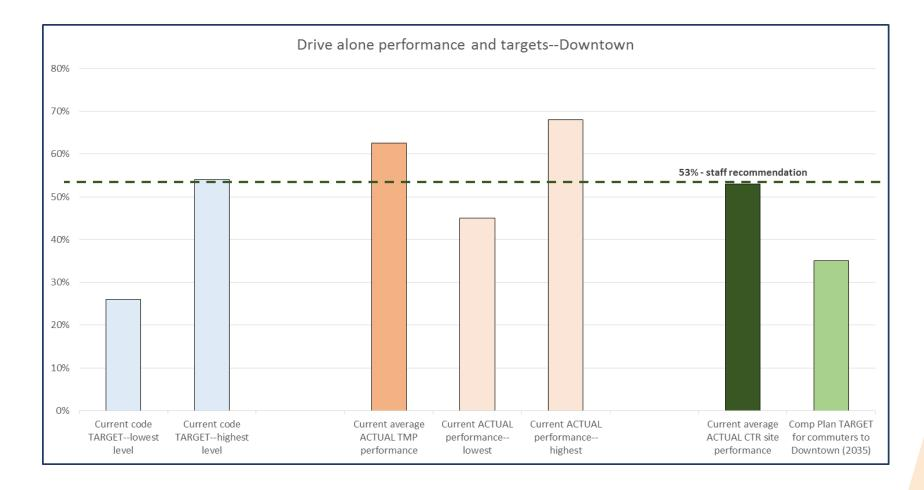
**Bellevue Transportation Management Programs** 

#### **Commute Trip Reduction Sites - 2016**





# **TMP Performance Targets**



## **Questions**?

Michael Ingram, Bellevue Transportation Dept. mingram@bellevuewa.gov/425-452-4166